

 12^{TH} MAY, 2024

PRESS RELEASE

REVISION OF INFOGRAPHS ON DAILY VOTER REGISTRATION FIGURES

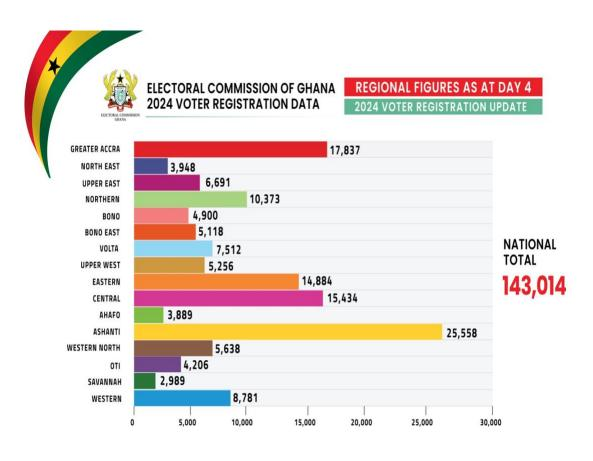
The Electoral Commission has noted some mistakes in the daily voter registration figures earlier published. The mistakes appeared in the total registered figures stated for days two and three although the individual regional figures were accurate, while the day three figure for Upper East was repeated for day four. All these have been corrected.

The figures in the Bar Graph for all the four days however remain the same.

At the end of the four days the total number of registered voters remain 143, 014.

Attached are the revised infographs.





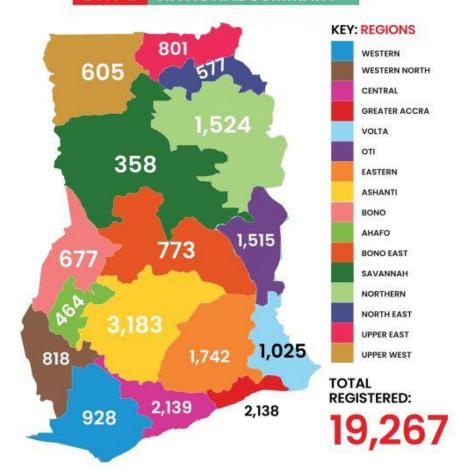
TRANSPARENCY AND ACCOUNTABILITY IN MOTION.

#LetTheCitizenKnow





DAY 2 NATIONAL SUMMARY



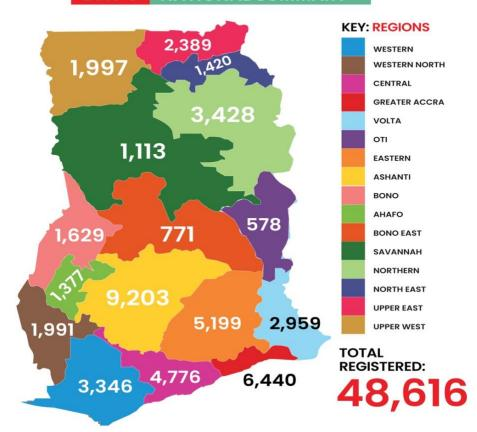
TRANSPARENCY AND ACCOUNTABILITY IN MOTION.

#LetTheCitizenKnow





DAY 3 NATIONAL SUMMARY



TRANSPARENCY AND ACCOUNTABILITY IN MOTION.

#LetTheCitizenKnow





DAY 4 NATIONAL SUMMARY **KEY: REGIONS** 3,066 WESTERN 443 WESTERN NORTH 2,046 CENTRAL GREATER ACCRA 4,021 VOLTA OTI 1,228 EASTERN ASHANTI BONO 1,867 AHAFO 2,736 BONO EAST SAVANNAH NORTHERN NORTH EAST UPPER EAST 6,355 2,774 UPPER WEST 2,077 TOTAL **REGISTERED:** 6,026 7,122 3,519 8,614

TRANSPARENCY AND ACCOUNTABILITY IN MOTION.

#LetTheCitizenKnow

Signed

Mr. Fred Tetteh
Deputy Director
Research, Monitoring & Evaluation Dept.